NETWORKING LABORATORY

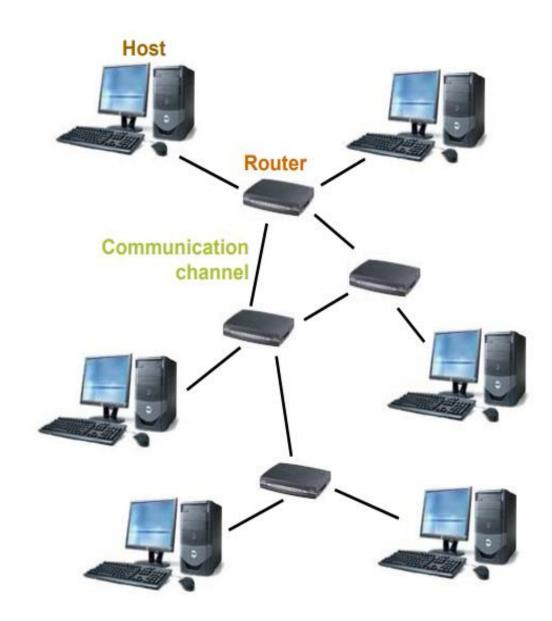
Course Instructor: Ms. Deepika Roselind J

Objectives

- To learn socket programming.
- To learn and use network commands.
- To gain knowledge about the working of routing algorithms.
- To use simulation tools to analyze the performance of protocols in different layers in computer networks

Introduction

- Computer Network
 - hosts, routers,
 - communication channels
- Hosts run applications
- Routers forward information
- Packets: sequence of bytes
 - contain control information
 - e.g. destination host
- Protocol is an agreement
 - meaning of packets
 - structure and size of packets
 - e.g. Hypertext Transfer Protocol (HTTP)

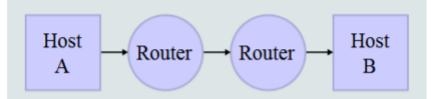


Protocol Families - TCP/IP

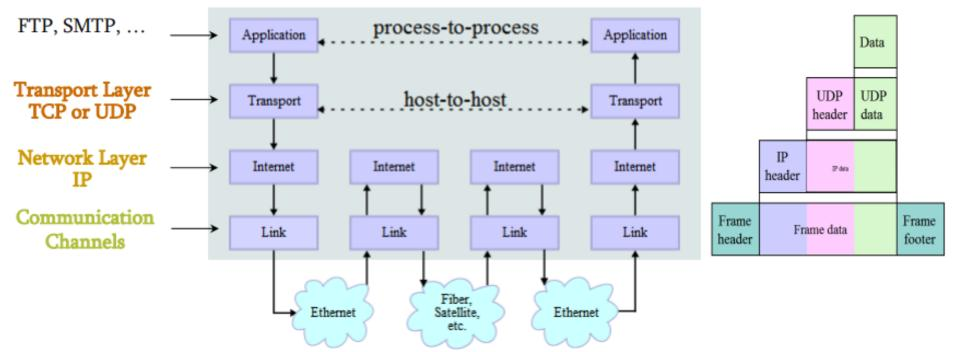
- Several protocols for different problems
 - Protocol Suites or Protocol Families: TCP/IP
- TCP/IP provides end-to-end connectivity specifying how data should be
 - formatted,
 - addressed,
 - transmitted,
 - routed, and
 - received at the destination
- It can be used in the internet and in stand-alone private networks
- It is organized into layers

TCP/IP

Network Topology

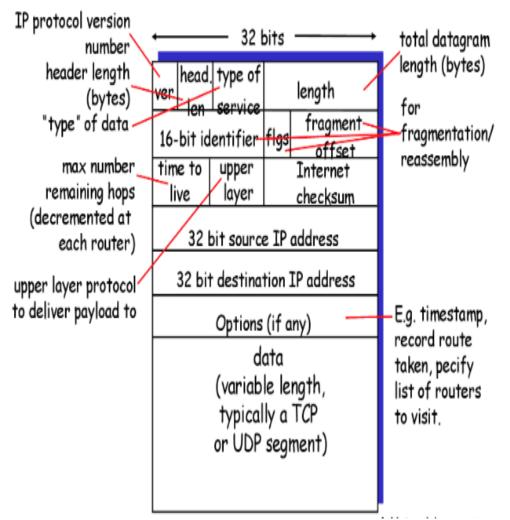


Data Flow



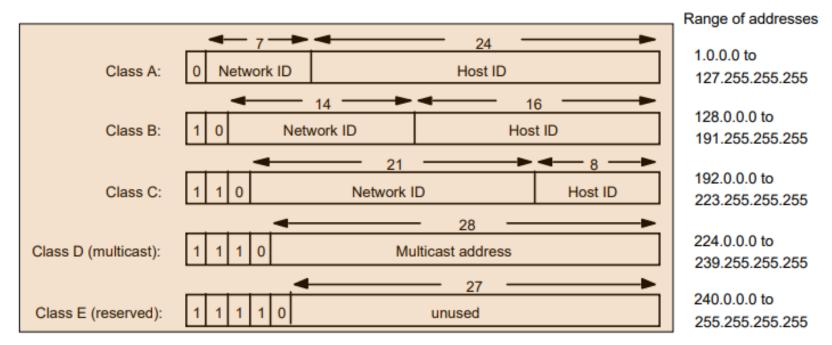
Internet Protocol (IP)

- The Internet Protocol (IP) is the principal communications protocol in the Internet protocol suite
 - Relay datagrams across network boundaries
 - Datagrams are typically structured in header and payload sections
- Its routing function enables internetworking, and essentially establishes the Internet.
- IP has the task of delivering packets from the source host to the destination host
 - based on the IP addresses in the packet headers



Addresses - IPv4

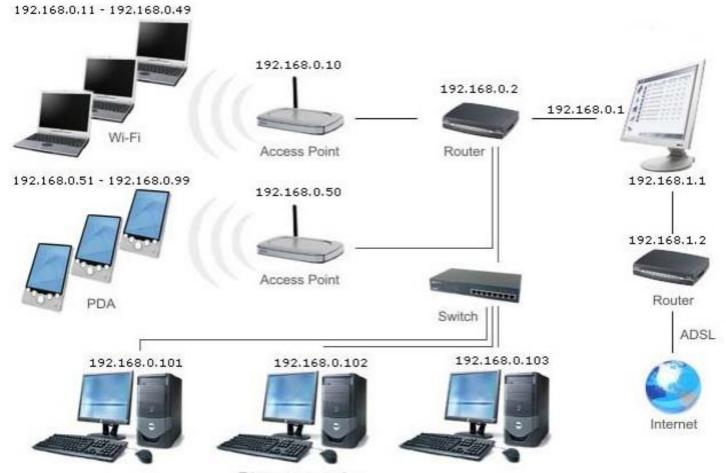
- The 32 bits of an IPv4 address are broken into 4 octets, or 8 bit fields (0-255 value in decimal notation).
- For networks of different size,
 - the first one (for large networks) to three (for small networks) octets can be use d to identify the network, while
 - the rest of the octets can be used to identify the node on the network.



IP address classes

Class	Address range	Supports
Class A	1.0.0.1 to 126.255.255.254	Supports 16 million hosts on each of 127 networks.
Class B	128.1.0.1 to 191.255.255.254	Supports 65,000 hosts on each of 16,000 networks.
Class C	192.0.1.1 to 223.255.254.254	Supports 254 hosts on each of 2 million networks.
Class D	224.0.0.0 to 239.255.255.255	Reserved for multicast groups.
Class E	240.0.0.0 to 254.255.255.254	Reserved for future use, or research and development purposes.

Local Area Network Addresses - IPv4



Ethernet connection

TCP vs UDP

ТСР	UDP
Reliable, guaranteed	Unreliable. Instead, prompt delivery of packets
Connection-oriented	Connectionless
Used in applications that require safety guarantee. (eg. file applications.)	Used in media applications. (eg. video or voice transmissions.)
Flow control, sequencing of packets, error-control.	No flow or sequence control, user must handle these manually.
Uses byte stream as unit of transfer. (stream sockets)	Uses datagrams as unit of transfer. (datagram sockets)
Allows two-way data exchange, once the connection is established. (full-duplex)	Allows data to be transferred in one direction at once. (half-duplex)
e.g. Telnet uses stream sockets.	e.g. TFTP (trivial file transfer protocol)

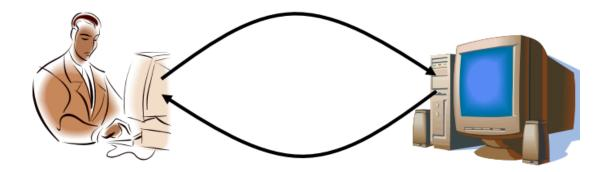
Introduction to Socket Programming

Client

- Initiates a request to the server when interested
- E.g., web browser
- Needs to know the server's address
- Active socket

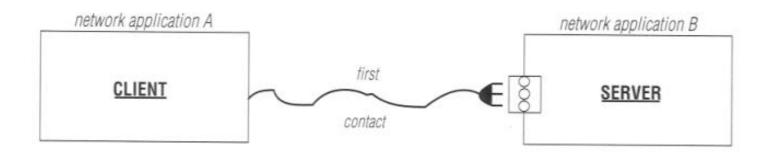
Server

- Serve services to many clients
- E.g., www.google.com
- Not initiate contact with the clients
- Needs a fixed address
- Passive socket

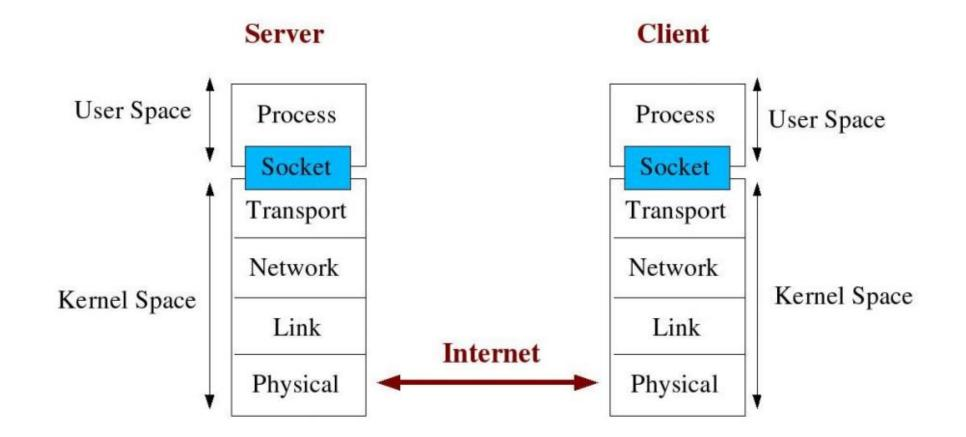


What is a socket?

- Socket: An interface between an application process and transport layer
 - The application process can send/receive messages to/from another application process (local or remote)via a socket
- In Unix jargon, a socket is a file descriptor an integer associated with an open file



Socket Description



UNIX Socket API

- Socket interface
 - A collection of system calls to write a networking program at user-level.
- In UNIX, everything is like a file
 - All input is like reading a file
 - All output is like writing a file
 - File is represented by an integer file descriptor
 - Data written into socket on one host can be read out of socket on other host

• System calls for sockets

- Client: create, connect, write, read, close
- Server: create, bind, listen, accept, read, write, close

Sockets versus File I/O

File I/O	Network I/O
Open a file	Open a socket
	Name the socket
	Associate with another socket
Read and Write	Send & Receive between sockets
Close the file	Close the socket

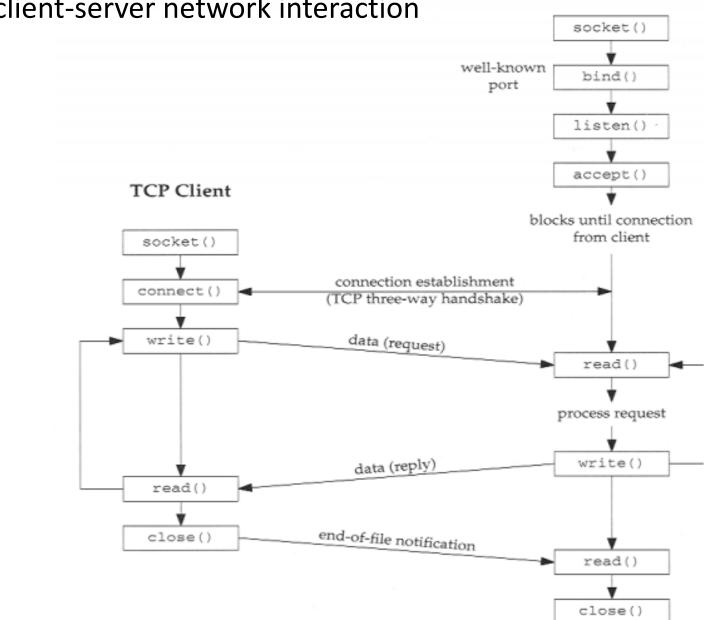
Byte Ordering

- Two types of "Byte ordering"
 - Network Byte Order: High-order byte of the number is stored in memory at the lowest address
 - Host Byte Order: Low-order byte of the number is stored in memory at the lowest address
 - Network stack (TCP/IP) expects Network Byte Order
- Conversions
 - htons() Host to Network Short
 - htonl() Host to Network Long
 - ntohs() Network to Host Short
 - ntohl() Network to Host Long

convert port numbers (16 bits)

convert port numbers (32 bits)

TCP Server



Outline of a client-server network interaction

Ports

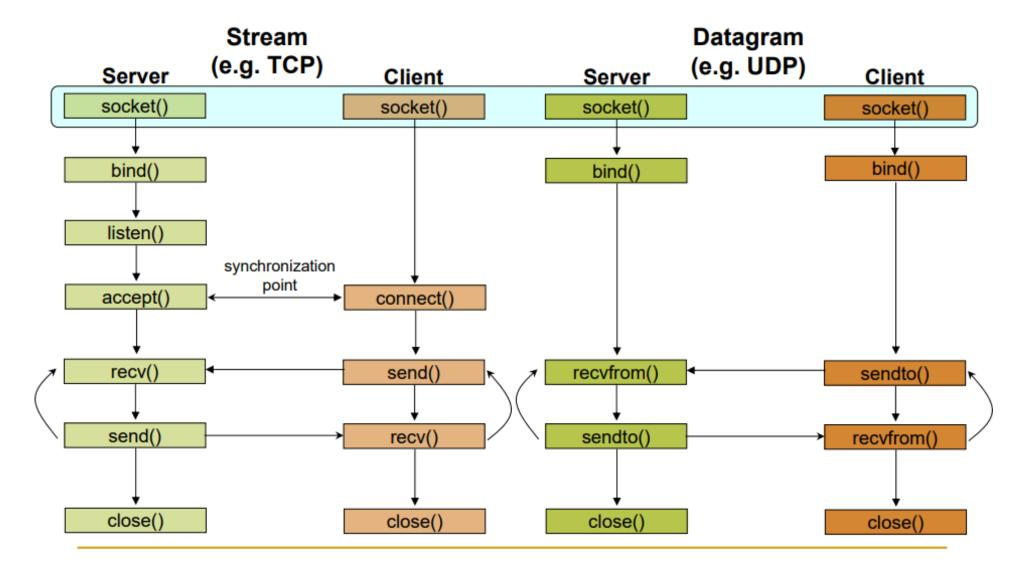
- Sockets are uniquely identified by Internet address, end-to-end protocol, and port number.
- When a socket is first created it is vital to match it with a valid IP address and a port number.
- Ports are software objects to multiplex data between different applications.
- When a host receives a packet, it travels up the protocol stack and finally reaches the application layer.

- Consider a user running an ftp client, a telnet client, and a web browser concurrently. To which application should the packet be delivered?
- Well part of the packet contains a value holding a port number, and it is this number which determines to which application the packet should be delivered.
- So when a client first tries to contact a server, which port number should the client specify? For many common services, standard port numbers are defined.
- Ports 0 1023 → reserved and servers or clients that you create will not be able to bind to these
 ports unless you have root privilege.
- Ports 1024 65535 → available for use by your programs, but beware other network applications maybe running and using these port numbers.

Sockets - Procedures

Primitive	Meaning
Socket	Create a new communication endpoint
Bind	Attach a local address to a socket
Listen	Express willingness to accept connections
Accept	Block caller until a connection request arrives
Connect	Actively attempt to establish a connection
Send	Send data over the connection
Receive	Receive data over the connection
Close	Release the connection

Client - Server Communication - Unix



Socket creation in C: socket()

int sockid = socket(family, type, protocol);

- **sockid**: socket descriptor, an integer (like a file-handle)
- family: integer, communication domain, e.g.,
 - PF_INET, IPv4 protocols, Internet addresses (typically used)
 - PF_UNIX, Local communication, File addresses
- **type**: communication type
 - SOCK_STREAM reliable, 2-way, connection-based service
 - SOCK_DGRAM unreliable, connectionless, messages of maximum length
- protocol: specifies protocol
 - IPPROTO_TCP IPPROTO_UDP
 - usually set to 0 (i.e., use default protocol)
 - upon failure returns -1

Specifying Addresses

• Socket API defines a generic data type for addresses:

```
struct sockaddr {
    unsigned short sa_family;
    char sa_data[14];
```

/* Address family (e.g. AF_INET) */
/* Family-specific address information */

• Particular form of the sockaddr used for TCP/IP addresses:

```
struct in_addr {
```

```
unsigned long s_addr;
```

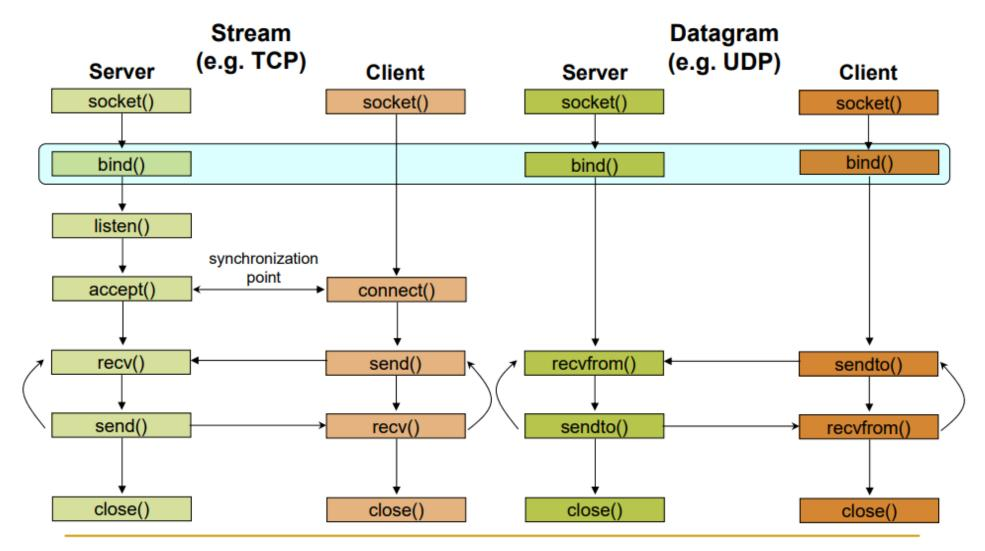
```
}
```

```
struct sockaddr_in {
```

unsigned short sin_family; unsigned short sin_port; struct in_addr sin_addr; char sin_zero[8]; /* Internet address (32 bits) */

```
/* Internet protocol (AF_INET) */
/* Address port (16 bits) */
/* Internet address (32 bits) */
/* Not used */
```

bind()



Assign address to socket: bind()

associates and reserves a port for use by the socket

int status = bind(sockid, &addrport, size);

- **sockid**: integer, socket descriptor
- addrport: struct sockaddr, the (IP) address and port of the machine
 - for TCP/IP server, internet address is usually set to INADDR_ANY, i.e.,
 - chooses any incoming interface
- **size**: the size (in bytes) of the addrport structure
- status: upon failure -1 is returned

bind()- Example with TCP

int sockid;

struct sockaddr_in addrport;

```
sockid = socket(PF_INET, SOCK_STREAM, 0);
```

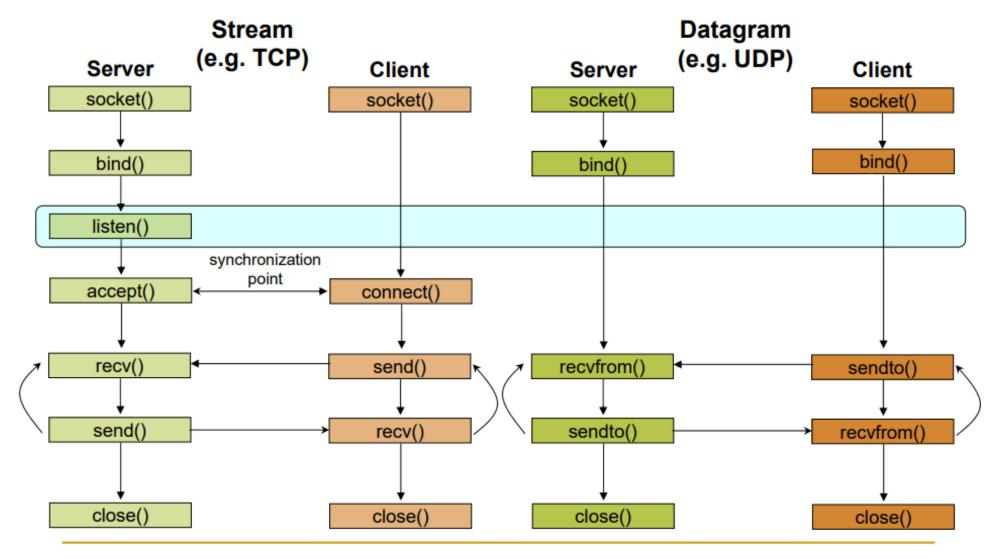
```
addrport.sin_family = AF_INET;
```

```
addrport.sin_port = htons(5100);
```

```
addrport.sin_addr.s_addr = htonl(INADDR_ANY);
```

```
if(bind(sockid, (struct sockaddr *) &addrport, sizeof(addrport))!= -1) { ....}
```

Listen()



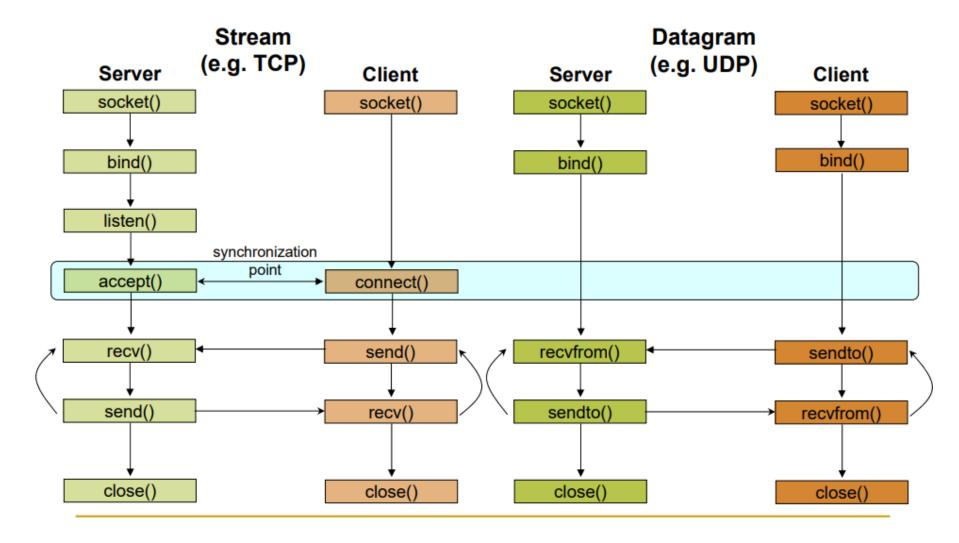
Listen()

• Instructs TCP protocol implementation to listen for connections

int status = listen(sockid, queueLimit);

- **sockid**: integer, socket descriptor
- **queuelen**: integer, # of active participants that can "wait" for a connection
- status: 0 if listening, -1 if error
- listen() is non-blocking: returns immediately
- The listening socket (sockid)
 - is never used for sending and receiving
 - is used by the server only as a way to get new sockets

Accept()



Establish Connection: connect()

• The client establishes a connection with the server by calling connect()

int status = connect(sockid, &foreignAddr, addrlen);

- **sockid**: integer, socket to be used in connection
- **foreignAddr**: struct sockaddr: address of the passive participant
- **addrlen**: integer, sizeof(name)
- status: 0 if successful connect, -1 otherwise
- connect() is blocking

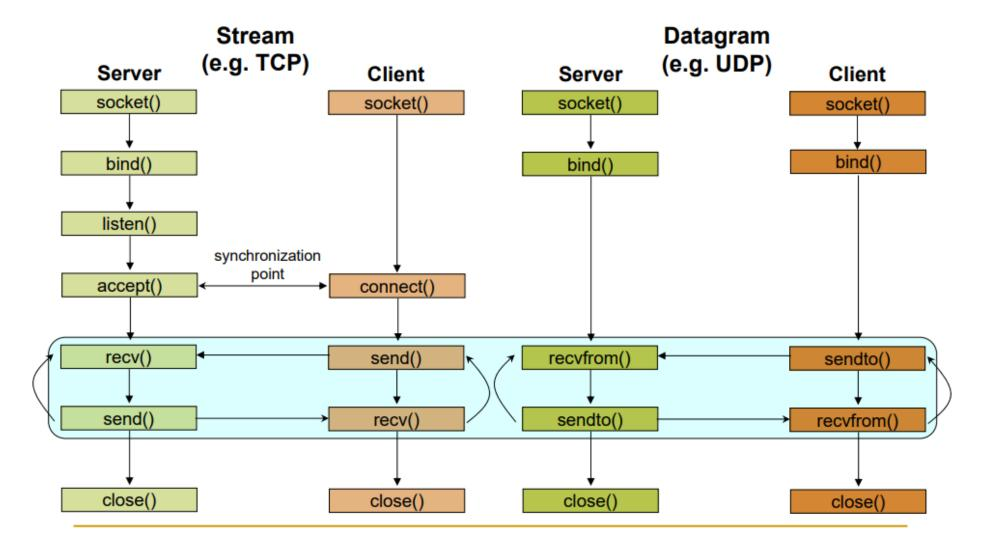
Incoming Connection: accept()

• The server gets a socket for an incoming client connection by calling accept()

int s = accept(sockid, &clientAddr, &addrLen);

- **s**: integer, the new socket (used for data-transfer)
- sockid: integer, the orig. socket (being listened on)
- **clientAddr**: struct sockaddr, address of the active participant
 - filled in upon return
- **addrLen**: sizeof(clientAddr): value/result parameter
 - must be set appropriately before call
 - adjusted upon return
- accept()
 - is blocking: waits for connection before returning ‰
 - dequeues the next connection on the queue for socket (sockid)

Send() & Recv()



Send() & Recv()

int count = send(sockid, msg, msgLen, flags);

- msg: const void[], message to be transmitted
- msgLen: integer, length of message (in bytes) to transmit
- **flags**: integer, special options, usually just 0
- **count**: # bytes transmitted (-1 if error)

int count = recv(sockid, recvBuf, bufLen, flags);

- **recvBuf**: void[], stores received bytes
- **bufLen**: # bytes received
- **flags**: integer, special options, usually just 0
- **count**: # bytes received (-1 if error)
- Calls are blocking returns only after data is sent / received