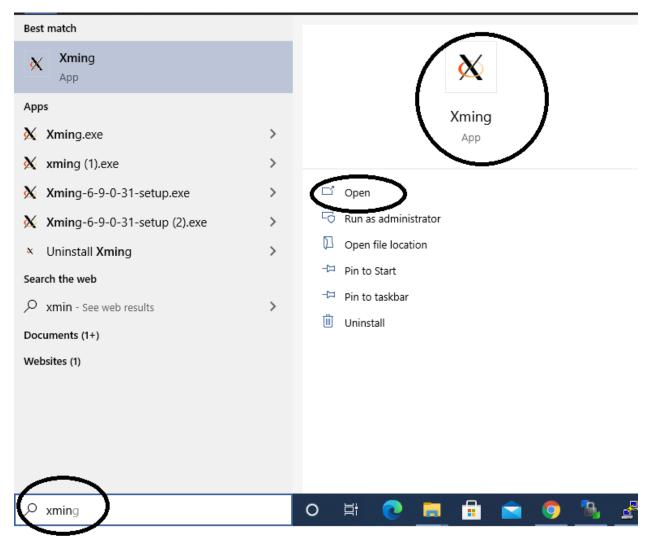
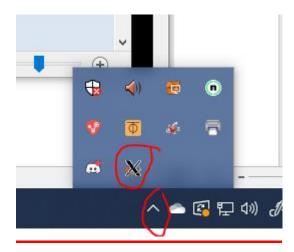
RUN Xming





1. Download and run PuTTY

FOR ==> 2nd Year - Computer Architecture BE (CSE) IV Semester RUSA Batch

Xming dated 02.03.2021

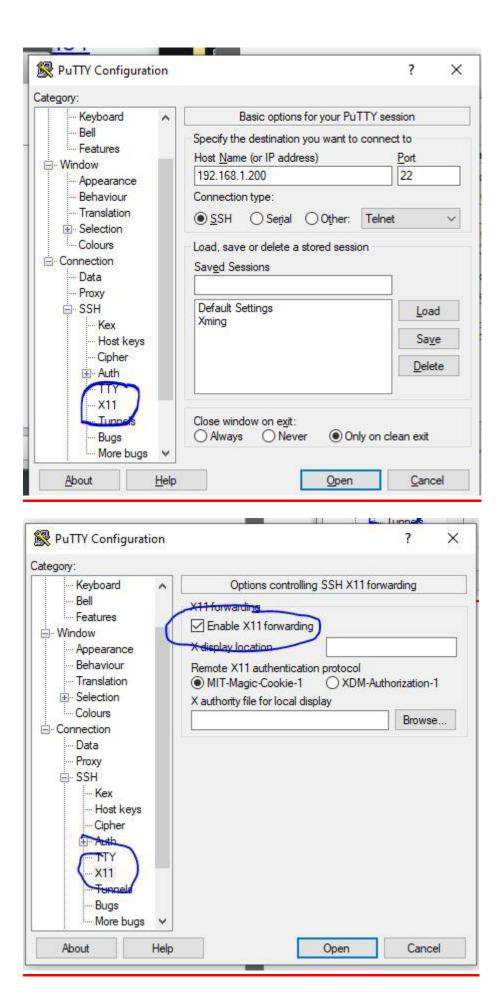
Putty 32 Bit dated 02.03.2021

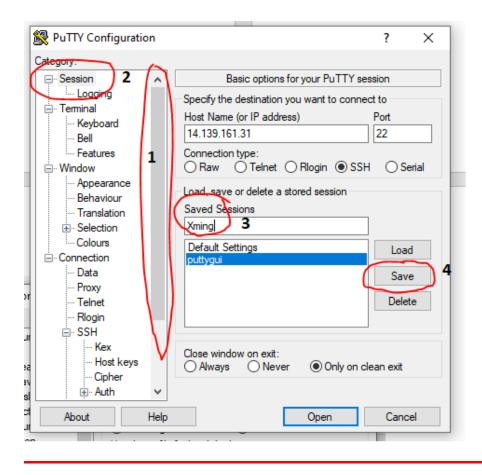
Putty 64 Bit dated 02.03.2021

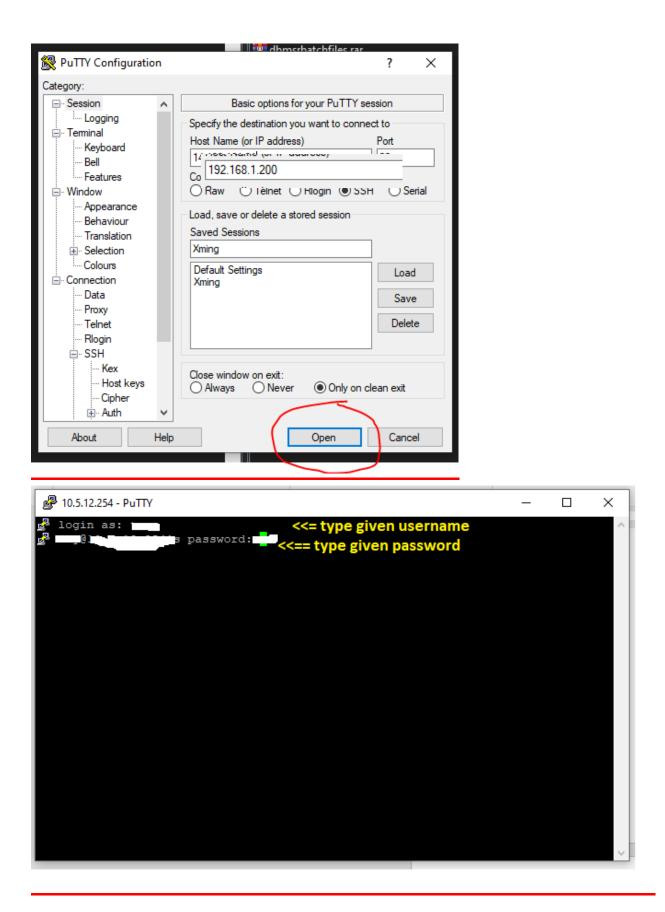
How to install Putty and Xming dated 02.03.2021

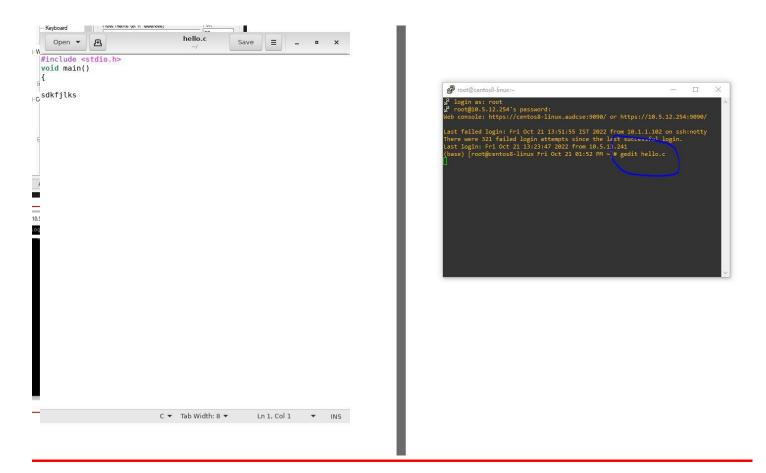
1	RuTTY Configuration		?	×
L	Category:			
	Session	Basic options for your PuTTY ses	sion	
	Logging	Specify the destination you want to connect	t to	
L	ierminai Keyboard	Host Name (or IP address)	Port	
8	Bell	I	22	
L	Features	Connection type:		
L		◯ Raw ◯ Telnet ◯ Rlogin ◉ SSH	⊖ Se	erial
L	···· Appearance ···· Behaviour	Load, save or delete a stored session		
L	Translation	Saved Sessions		
L				
	Colours	Default Settings	Load	4
		puttygui		-
L	···· Data ···· Proxy		Save	в
L	Telnet		Delet	te
L	Rlogin			
L	⊞ SSH			
L	ⁱ Serial	Close window on exit:		
		○ Always ○ Never	ean exit	
	About Help	Open	Cance	el
L	/ Dour Help	Open	Carlo	

egory:			
Session	Basic options for your PuTTY s		
Logging Terminal	Specify the destination you want to connect to		
Keyboard	Host <u>N</u> ame (or IP address)	Port	
Bell	192.168.1.200	22	
Features	Connection type:	10	
Window	1920/2010 M Difference of the second state		
Appearance	● <u>S</u> SH ○ Sețial ○ Oţher: Teln		
Behaviour	Load, save or delete a stored session		
Translation	Sav <u>e</u> d Sessions		
Selection		1	
Colours			
Connection	Default Settings Xming	Load	
Data	Anna	Save	
Proxy III SSH		Jave	
Serial		Delete	
- Telnet			
Rlogin			
SUPDUP	Close window on e <u>xi</u> t:		
~corresp.c	O Always O Never ● Only on	clean exit	
About H	elp <u>O</u> pen	<u>C</u> ancel ?	
PuTTY Configuration	n	? :	
PuTTY Configuration egory: Session		? :	
PuTTY Configuration egory: Session Logging	n	?	
PuTTY Configuration egory: Session Logging Terminal	n Basic options for your PuTTY s	?	
PuTTY Configuration egory: - Session - Logging - Terminal - Keyboard	n Basic options for your PuTTY s Specify the destination you want to conn	? :	
PuTTY Configuration egory: 	n Basic options for your PuTTY s Specify the destination you want to conn Host <u>N</u> ame (or IP address) [192.168.1.200]	? : ession ect to Port	
PuTTY Configuration egory: 	n Basic options for your PuTTY s Specify the destination you want to conn Host <u>Name (or IP address)</u> [192.168.1.200] Connection type:	? : ession ect to <u>P</u> ort] 22	
PuTTY Configuration egory: Session Logging Terminal Keyboard Bell Features Window	n Basic options for your PuTTY s Specify the destination you want to conn Host <u>N</u> ame (or IP address) [192.168.1.200]	? : ession ect to <u>P</u> ort] 22	
PuTTY Configuration egory: 	n Basic options for your PuTTY s Specify the destination you want to conn Host <u>N</u> ame (or IP address) [192.168.1.200] Connection type: () <u>S</u> SH () Serial () Other: Teln	? : ession ect to <u>P</u> ort] 22	
PuTTY Configuration egory: Session Logging Terminal Keyboard Keyboard Features Features Features Appearance	n Basic options for your PuTTY s Specify the destination you want to conn Host <u>N</u> ame (or IP address) [192.168.1.200] Connection type: () <u>S</u> SH () Serial () Other: Teln Load, save or delete a stored session	? : ession ect to <u>P</u> ort] 22	
PuTTY Configuration egory: 	n Basic options for your PuTTY s Specify the destination you want to conn Host <u>N</u> ame (or IP address) [192.168.1.200] Connection type: () <u>S</u> SH () Serial () Other: Teln	? : ession ect to <u>P</u> ort] 22	
PuTTY Configuration egory: Session Logging Terminal Keyboard Bell Features Window Appearance Behaviour Translation Selection Colours	n Basic options for your PuTTY s Specify the destination you want to conn Host Name (or IP address) [192.168.1.200] Connection type: ③ SSH ○ Serial ○ Other: Teln Load, save or delete a stored session Saved Sessions	? :	
PuTTY Configuration egory: Session Logging Terminal Keyboard Bell Features Window Appearance Behaviour Translation Selection Colours Connection	n Basic options for your PuTTY s Specify the destination you want to conn Host Name (or IP address) [192.168.1.200] Connection type: ③ SSH ③ Serial ③ Other: Teln Load, save or delete a stored session Saved Sessions Default Settings	? : ession ect to <u>P</u> ort] 22	
PuTTY Configuration egory: 	n Basic options for your PuTTY s Specify the destination you want to conn Host Name (or IP address) [192.168.1.200] Connection type: ③ SSH ○ Serial ○ Other: Teln Load, save or delete a stored session Saved Sessions	<pre>? .</pre>	
PuTTY Configuration egory: - Session - Logging - Terminal - Keyboard - Bell - Features - Window - Appearance - Behaviour - Translation - Selection - Colours - Connection - Data - Prov	n Basic options for your PuTTY s Specify the destination you want to conn Host Name (or IP address) [192.168.1.200] Connection type: ③ SSH ③ Serial ③ Other: Teln Load, save or delete a stored session Saved Sessions Default Settings	? :	
PuTTY Configuration egory: 	n Basic options for your PuTTY s Specify the destination you want to conn Host Name (or IP address) [192.168.1.200] Connection type: ③ SSH ③ Serial ③ Other: Teln Load, save or delete a stored session Saved Sessions Default Settings	<pre>? .</pre>	
PuTTY Configuration egory: - Session - Logging - Terminal - Keyboard - Bell - Features - Window - Appearance - Behaviour - Translation - Selection - Colours - Connection - Data - Provy - SSH - Serial	n Basic options for your PuTTY s Specify the destination you want to conn Host Name (or IP address) [192.168.1.200] Connection type: ③ SSH ③ Serial ③ Other: Teln Load, save or delete a stored session Saved Sessions Default Settings	ect to Port 22 et Load Save	
PuTTY Configuration egory: - Session - Logging - Terminal - Keyboard - Bell - Features - Window - Appearance - Behaviour - Translation - Selection - Colours - Connection - Data - Prov	n Basic options for your PuTTY s Specify the destination you want to conn Host Name (or IP address) [192.168.1.200] Connection type: ③ SSH ③ Serial ③ Other: Teln Load, save or delete a stored session Saved Sessions Default Settings	ect to Port 22 et Load Save	
PuTTY Configuration egory: - Session - Logging - Terminal - Keyboard - Bell - Features - Window - Appearance - Behaviour - Translation - Selection - Colours - Colours - Connection - Data - Protov - SSH - Seial - Telnet	n Basic options for your PuTTY s Specify the destination you want to conn Host Name (or IP address) 192.168.1.200 Connection type:	ect to Port 22 et Load Save	
PuTTY Configuration egory: 	n Basic options for your PuTTY s Specify the destination you want to conn Host Name (or IP address) 192.168.1.200 Connection type:	?	



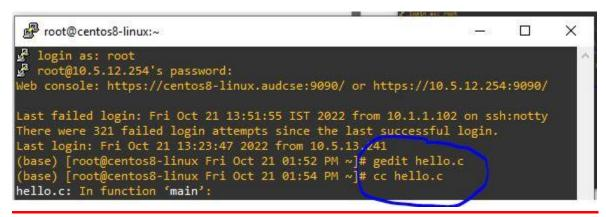






Type for example, 'gedit hello.c' [change hello.c with your filename. Save the file using 'Save' button on top and close windows using 'x' button on top right

<u>corner.</u>



Compile using 'cc' or 'c++' for running C programs and

C++ programs respectively.